
For Your Convenience: This Caterpillar File Is Shared By Diesel Parts Direct



YOUR ONE STOP SUPERSTORE FOR DIESEL ENGINE PARTS





## STANDARD EQUIPMENT

## Air Inlet System

Regular duty air cleaner, rain cap

## **Charging System**

24V 35 Amp alternator

## **Cooling System**

Engine-mounted radiator, blower fan, fan drive, fan guard, oil cooler, thermostat and housing, gear driven centrifugal jacket water pump

## **Exhaust System**

Watercooled manifold and turbocharger; dry elbow and flange, 127 mm (5 in.)

## Flywheel and Flywheel Housing

SAE No. 1 (156 teeth)

## **Fuel System**

Fuel priming pump, fuel transfer pump, fuel filter, primary fuel filter, flexible fuel lines

## **Generator and Attachments**

Brushless PM excited SR4 generator, VR3 voltage regulator, 500 watt space heater

## Instruments

RH instrument panel with oil pressure, water temperature, and fuel pressure gauges; service meter

## **Lube System**

Top-mounted crankcase breather, oil filter, LH oil level gauge, oil pan

## **Mounting System**

Rails, 85 mm (3.3 in.) high with 20.5 mm (0.8 in.) mounting holes; linear vibration isolators between base and generator

## Starting System

24V electric starting motor

## General

Vibration damper and guard, Caterpillar yellow paint, lifting eyes

# Marine Generator Set

3306B

Radiator Cooled

155 ekW (194 kVA) 50 Hz @ 1500 rpm

## **CATERPILLAR ENGINE SPECIFICATIONS**

## I-6, 4-Stroke-Cycle-Diesel

EmissionsIMO compliant
Displacement
Bore 120.7 mm (4.75 in.)
Stroke
AspirationTurbocharged-Aftercooled
Governor Hydra-mechanical or PSG
Engine Weight, Net Dry (approx) 1905 kg (4200 lb)
Capacity for Liquids
Cooling System
Lube Oil System (refill) 38.8 L (10.25 U.S. gal)
Oil Change Interval
Caterpillar DEO 10W30 or 15W40
Rotation (from flywheel end)Counterclockwise

## ACCESSORY EQUIPMENT

Air Starting Motor

Alarm Contactor — Oil Pressure, Water Temperature

**Auxiliary Drive Pulley** 

**Digital Tachometer** 

**Double Wall Fuel Lines and Drain** 

12V Electric Gauges — Oil Pressure, Water

Temperature

24V or 32V Electric Gauges — Oil Pressure, Water

Temperature

Electric Shutoffs — Oil Pressure, Water Temperature,

Overspeed

Ether Starting Aid

Exhaust Elbow, Pipe, Flexible Fittings

**Extension Terminal Box** 

**Fuel Ratio Control** 

High Capacity Radiator and Fan Drive

Hydraulic Pump Drive

Low Voltage Connections

Manual Shutoff Lever

Manual Voltage Control

Mechanical Tachometer Drive

Mechanical Overspeed Contactor

Paralleling Kit

**RFI Filter** 

RH Oil Level Gauge

Solenoid Shutoff — 12V or 24V, ETR or ETS

Spare Parts Kit

**Terminal Strip Connections** 

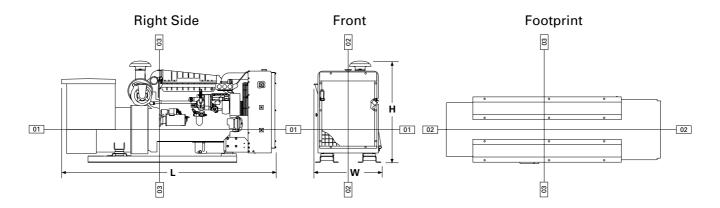
## PERFORMANCE DATA

Turbocharged-Aftercooled

## DM4999-00

155 ekW (.8 pf) 194 kVA						
% load	ekW	Lph	gph			
100	157	44.1	11.6			
76	119	33.3	8.8			
51	80	22.4	5.9			
26	41	12.8	3.4			

## **3306B** MARINE GENERATOR SET — 155 ekW (194 kVA)



## **DIMENSIONS\***

	mm	in.	
Overall Length	2822.2	111.1	
Length from front to rear face of block	1534.7	60.4	
Length from rear face of block to back of generator	1287.5	50.7	
Overall Height	1337.1	52.6	
Height from crankshaft centerline to top of engine	904.4	35.6	
Height from crankshaft centerline to bottom of rails	432.7	17.0	
Overall Width	880.6	34.7	
Width from crankshaft centerline to port side (left side)	430.1	16.9	
Width from crankshaft centerline to starboard side (right side)	450.5	17.7	

	mm	in.	mm	in.	mm	in.
Customer mounting hole diameter	20.5	8.0	20.5	8.0	20.5	8.0
Width from crankshaft centerline to side	155.1	6.1	155.1	6.1	155.1	6.1
	405.1	16.0	405.1	16.0	405.1	16.0
Length from rear face of block to mounting holes	790.7	31.1	64.7	2.6	784.3	30.9

## **CATERPILLAR SR4 GENERATOR**

\*Illustrations and dimensions from drawing: 128-3812.

Type Brushless, revolving field, permanent magnet excited
Construction Single bearing, close coupled
Three-phase 12 wire, wye or delta connected
Insulation Class F with tropicalization and anti-abrasion
Voltage Regulator Generator mounted, volts-per-hertz
Voltage Regulation±1/2%
Voltage Gain Adjustable
Generator Weight, Net (approx)
446 frame 809 kg (1780 lb)
Space Heater
Voltages Available (adjustable +10%, -5%) 50 Hz — 190-380 volts

## RATING CONDITIONS

**Front** 

Engine Performance Parameters	
Power	±3%
Specific Fuel Consumption	±3%
Fuel Rate	±5%

Center

Ratings are based on SAE J1228/ISO8665 standard conditions of 100 kPa (29.61 in. Hg), 25°C (77°F), and 30% relative humidity. These ratings also apply at ISO3046/1, DIN6271/3, and BS5514 conditions of 100 kPa (29.61 in. Hg), 27°C (81°F), and 60% relative humidity.

**Fuel rates** are based on fuel oil of 35° API [16°C (60°F)] gravity having an LHV of 42 780 kJ/kg (18,390 Btu/lb) when used at 29°C (85°F) and weighing 838.9 g/L (7.001 lb/U.S. gal).

Additional ratings may be available for specific customer requirements. Consult your Caterpillar representative for additional information.

Performance data is calculated in accordance with tolerances and conditions stated in this specification sheet and is only intended for purposes of comparison with other manufacturers' engines. Actual engine performance may vary according to the particular application of the engine and operating conditions beyond Caterpillar's control.

TMI Reference No.: DM4999-00 (6-18-01)


Materials and specifications are subject to change without notice.

Meets or exceeds Marine Society requirements

The International System of Units (SI) is used in this publication.

©2001 Caterpillar All rights reserved.

Rear



## STANDARD EQUIPMENT

## Air Inlet System

Regular duty air cleaner, rain cap

## **Charging System**

24V 35 Amp alternator

## **Cooling System**

Engine-mounted radiator, blower fan, fan drive, fan guard, oil cooler, thermostat and housing, gear driven centrifugal jacket water pump

## **Exhaust System**

Watercooled manifold and turbocharger; dry elbow and flange, 127 mm (5 in.)

## Flywheel and Flywheel Housing

SAE No. 1 (156 teeth)

## **Fuel System**

Fuel priming pump, fuel transfer pump, fuel filter, primary fuel filter, flexible fuel lines

## **Generator and Attachments**

Brushless PM excited SR4 generator, VR3 voltage regulator, 500 watt space heater

## Instruments

RH instrument panel with oil pressure, water temperature, and fuel pressure gauges; service meter

## **Lube System**

Top-mounted crankcase breather, oil filter, LH oil level gauge, oil pan

## **Mounting System**

Rails, 85 mm (3.3 in.) high with 20.5 mm (0.8 in.) mounting holes; linear vibration isolators between base and generator

## Starting System

24V electric starting motor

## General

Vibration damper and guard, Caterpillar yellow paint, lifting eyes

# Marine Generator Set

3306B

Radiator Cooled

170 ekW (213 kVA) 60 Hz @ 1800 rpm

## **CATERPILLAR ENGINE SPECIFICATIONS**

## I-6, 4-Stroke-Cycle-Diesel

EmissionsIMO compliant
Displacement
Bore 120.7 mm (4.75 in.)
Stroke
AspirationTurbocharged-Aftercooled
Governor Hydra-mechanical or PSG
Engine Weight, Net Dry (approx) 1297 kg (2860 lb)
Capacity for Liquids
Cooling System
Lube Oil System (refill) 38.8 L (10.25 U.S. gal)
Oil Change Interval
Caterpillar DEO 10W30 or 15W40
Rotation (from flywheel end)Counterclockwise

## ACCESSORY EQUIPMENT

Air Starting Motor

Alarm Contactor — Oil Pressure, Water Temperature

**Auxiliary Drive Pulley** 

**Digital Tachometer** 

Double Wall Fuel Lines and Drain

12V Electric Gauges — Oil Pressure, Water

Temperature

24V or 32V Electric Gauges — Oil Pressure, Water

Temperature

Electric Shutoffs — Oil Pressure, Water Temperature,

Overspeed

Ether Starting Aid

Exhaust Elbow, Pipe, Flexible Fittings

**Extension Terminal Box** 

**Fuel Ratio Control** 

High Capacity Radiator and Fan Drive

Hydraulic Pump Drive

Low Voltage Connections

Manual Shutoff Lever

Manual Voltage Control

Mechanical Tachometer Drive

Mechanical Overspeed Contactor

Paralleling Kit

**RFI Filter** 

RH Oil Level Gauge

Solenoid Shutoff — 12V or 24V, ETR or ETS

Spare Parts Kit

**Terminal Strip Connections** 

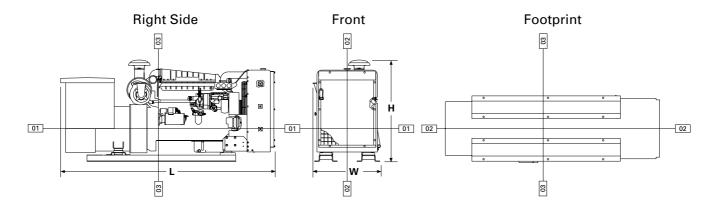
## PERFORMANCE DATA

Turbocharged-Aftercooled

## DM4993-00

D111-1000 00						
170 ekW (.8 pf) 213 kVA						
% load	ekW	Lph	gph			
98	170	49.3	13.0			
73	128	36.4	9.6			
49	85	24.9	6.6			
24	43	14.6	3.9			

## **3306B** MARINE GENERATOR SET — 170 ekW (213 kVA)



## **DIMENSIONS\***

	mm	in.
Overall Length	2799.3	110.2
Length from front to rear face of block	1534.7	60.4
Length from rear face of block to back of generator	1264.6	49.8
Overall Height	1337.1	52.6
Height from crankshaft centerline to top of engine	904.4	35.6
Height from crankshaft centerline to bottom of rails	432.7	17.0
Overall Width	880.6	34.7
Width from crankshaft centerline to port side (left side)	430.1	16.9
Width from crankshaft centerline to starboard side (right side)	450.5	17.7

	mm	in.	mm	in.	mm	in.
Customer mounting hole diameter	20.5	8.0	20.5	8.0	20.5	8.0
Width from crankshaft centerline to side	155.1	6.1	155.1	6.1	155.1	6.1
	405.1	16.0	405.1	16.0	405.1	16.0
Length from rear face of block to mounting holes	790.7	31.1	64.7	2.6	784.3	30.9

## **CATERPILLAR SR4 GENERATOR**

\*Illustrations and dimensions from drawing: 128-3812.

Type Brushless, revolving field, permanent magnet excited
Construction Single bearing, close coupled
Three-phase 12 wire, wye or delta connected
Insulation Class F with tropicalization and anti-abrasion
Voltage Regulator Generator mounted, volts-per-hertz
Voltage Regulation±1/2%
Voltage Gain Adjustable
Generator Weight, Net (approx)
445 frame 750 kg (1650 lb)
Space Heater
Voltages Available (adjustable +10%, -5%) 60 Hz — 220-440 volts

## RATING CONDITIONS

**Front** 

Engine Performance Parameters	
Power	±3%
Specific Fuel Consumption	±3%
Fuel Rate	±5%

Center

Rear

Ratings are based on SAE J1228/ISO8665 standard conditions of 100 kPa (29.61 in. Hg), 25°C (77°F), and 30% relative humidity. These ratings also apply at ISO3046/1, DIN6271/3, and BS5514 conditions of 100 kPa (29.61 in. Hg), 27°C (81°F), and 60% relative humidity.

**Fuel rates** are based on fuel oil of 35° API [16°C (60°F)] gravity having an LHV of 42 780 kJ/kg (18,390 Btu/lb) when used at 29°C (85°F) and weighing 838.9 g/L (7.001 lb/U.S. gal).

Additional ratings may be available for specific customer requirements. Consult your Caterpillar representative for additional information.


Performance data is calculated in accordance with tolerances and conditions stated in this specification sheet and is only intended for purposes of comparison with other manufacturers' engines. Actual engine performance may vary according to the particular application of the engine and operating conditions beyond Caterpillar's control.

TMI Reference No.: DM4993-00 (6-18-01)

Materials and specifications are subject to change without notice.

Meets or exceeds Marine Society requirements

The International System of Units (SI) is used in this publication.



## STANDARD EQUIPMENT

## Air Inlet System

Regular duty air cleaner, rain cap

## **Charging System**

24V 35 Amp alternator

## **Cooling System**

Engine-mounted radiator, blower fan, fan drive, fan guard, oil cooler, thermostat and housing, gear driven centrifugal jacket water pump

## **Exhaust System**

Watercooled manifold and turbocharger; dry elbow and flange, 127 mm (5 in.)

## Flywheel and Flywheel Housing

SAE No. 1 (156 teeth)

## **Fuel System**

Fuel priming pump, fuel transfer pump, fuel filter, primary fuel filter, flexible fuel lines

## **Generator and Attachments**

Brushless PM excited SR4 generator, VR3 voltage regulator, 500 watt space heater

## Instruments

RH instrument panel with oil pressure, water temperature, and fuel pressure gauges; service meter

## **Lube System**

Top-mounted crankcase breather, oil filter, LH oil level gauge, oil pan

## **Mounting System**

Rails, 85 mm (3.3 in.) high with 20.5 mm (0.8 in.) mounting holes; linear vibration isolators between base and generator

## **Starting System**

24V electric starting motor

## General

Vibration damper and guard, Caterpillar yellow paint, lifting eyes

# Marine Generator Set

3306B

Radiator Cooled

190 ekW (238 kVA) 60 Hz @ 1800 rpm

## **CATERPILLAR ENGINE SPECIFICATIONS**

## I-6, 4-Stroke-Cycle-Diesel

EmissionsIMO compliant
Displacement 10.5 L (641 cu. in.)
Bore 120.7 mm (4.75 in.)
Stroke
AspirationTurbocharged-Aftercooled
Governor Hydra-mechanical or PSG
Engine Weight, Net Dry (approx) 1987 kg (4380 lb)
Capacity for Liquids
Cooling System
Lube Oil System (refill) 38.8 L (10.25 U.S. gal)
Oil Change Interval
Caterpillar DEO 10W30 or 15W40
Rotation (from flywheel end) Counterclockwise

## ACCESSORY EQUIPMENT

Air Starting Motor

Alarm Contactor — Oil Pressure, Water Temperature

**Auxiliary Drive Pulley** 

**Digital Tachometer** 

Double Wall Fuel Lines and Drain

12V Electric Gauges — Oil Pressure, Water

Temperature

24V or 32V Electric Gauges — Oil Pressure, Water

Temperature

Electric Shutoffs — Oil Pressure, Water Temperature,

Overspeed

Ether Starting Aid

Exhaust Elbow, Pipe, Flexible Fittings

**Extension Terminal Box** 

**Fuel Ratio Control** 

High Capacity Radiator and Fan Drive

Hydraulic Pump Drive

Low Voltage Connections

Manual Shutoff Lever

Manual Voltage Control

Mechanical Tachometer Drive

Mechanical Overspeed Contactor

Paralleling Kit

**RFI Filter** 

RH Oil Level Gauge

Solenoid Shutoff — 12V or 24V, ETR or ETS

Spare Parts Kit

**Terminal Strip Connections** 


## PERFORMANCE DATA

Turbocharged-Aftercooled

## DM4995-00

DIVI-1000 00							
190 ekW (.8 pf) 238 kVA							
% load	ekW	Lph	gph				
100	194	55.0	14.5				
76	146	41.8	11.0				
51	99	28.7	7.6				
26	51	16.8	4.4				

## **3306B** MARINE GENERATOR SET — 190 ekW (238 kVA)



## **DIMENSIONS\***

	mm	in.
Overall Length	2822.2	111.1
Length from front to rear face of block	1534.7	60.4
Length from rear face of block to back of generator	1287.5	50.7
Overall Height	1337.1	52.6
Height from crankshaft centerline to top of engine	904.4	35.6
Height from crankshaft centerline to bottom of rails	432.7	17.0
Overall Width	880.6	34.7
Width from crankshaft centerline to port side (left side)	430.1	16.9
Width from crankshaft centerline to starboard side (right side)	450.5	17.7

	mm	in.	mm	in.	mm	in.
Customer mounting hole diameter	20.5	8.0	20.5	8.0	20.5	8.0
Width from crankshaft centerline to side	155.1	6.1	155.1	6.1	155.1	6.1
	405.1	16.0	405.1	16.0	405.1	16.0
Length from rear face of block to mounting holes	790.7	31.1	64.7	2.6	784.3	30.9

## **CATERPILLAR SR4 GENERATOR**

\*Illustrations and dimensions from drawing: 128-3812.

## RATING CONDITIONS

**Front** 

Engine Performance Parameters	
Power	±3%
Specific Fuel Consumption	±3%
Fuel Rate	±5%

Center

Rear

Ratings are based on SAE J1228/ISO8665 standard conditions of 100 kPa (29.61 in. Hg), 25°C (77°F), and 30% relative humidity. These ratings also apply at ISO3046/1, DIN6271/3, and BS5514 conditions of 100 kPa (29.61 in. Hg), 27°C (81°F), and 60% relative humidity.

**Fuel rates** are based on fuel oil of 35° API [16°C (60°F)] gravity having an LHV of 42 780 kJ/kg (18,390 Btu/lb) when used at 29°C (85°F) and weighing 838.9 g/L (7.001 lb/U.S. gal).

Additional ratings may be available for specific customer requirements. Consult your Caterpillar representative for additional information.

Performance data is calculated in accordance with tolerances and conditions stated in this specification sheet and is only intended for purposes of comparison with other manufacturers' engines. Actual engine performance may vary according to the particular application of the engine and operating conditions beyond Caterpillar's control.

TMI Reference No.: DM4995-00 (6-18-01)


LEHM1666-00 (6-01)

Materials and specifications are subject to change without notice.

Meets or exceeds Marine Society requirements

The International System of Units (SI) is used in this publication.

Printed in U.S.A. ©2001 Caterpillar All rights reserved.



## STANDARD EQUIPMENT

## Air Inlet System

Regular duty air cleaner, rain cap

## **Charging System**

24V 35 Amp alternator

## **Cooling System**

Gear driven, self priming, centrifugal auxiliary sea water pump with rubber impeller (heat exchanger engines); gear driven centrifugal jacket water pump; oil cooler; engine-mounted heat exchanger with removable tube bundle and replaceable copper-nickel tubes (heat exchanger engines); expansion tank; thermostat and housing

## **Exhaust System**

Watercooled manifold and turbocharger; dry elbow and flange, 127 mm (5 in.)

## Flywheel and Flywheel Housing

SAE No. 1 (156 teeth)

## **Fuel System**

Fuel priming pump, fuel transfer pump, fuel filter, primary fuel filter, flexible fuel lines

## **Generator and Attachments**

Brushless PM excited SR4 generator, VR3 voltage regulator, 500 watt space heater

## Instruments

RH instrument panel with oil pressure, water temperature, and fuel pressure gauges; service meter

## **Lube System**

Top-mounted crankcase breather, oil filter, LH oil level gauge, oil pan

## **Mounting System**

Rails, 85 mm (3.3 in.) high with 20.5 mm (0.8 in.) mounting holes; linear vibration isolators between base and generator

## **Starting System**

24V electric starting motor

## General

Vibration damper and guard, Caterpillar yellow paint, lifting eyes

# Marine Generator Set

# 3306B

145 ekW (181 kVA) 50 Hz @ 1500 rpm

## **CATERPILLAR ENGINE SPECIFICATIONS**

## I-6. 4-Stroke-Cycle-Diesel

,
EmissionsIMO compliant
Displacement
Bore 120.7 mm (4.75 in.)
Stroke
AspirationTurbocharged-Aftercooled
Governor Hydra-mechanical or PSG
Engine Weight, Net Dry (approx) Heat Exchanger Cooled
Capacity for Liquids Cooling System (engine only) 15.9 L (4.2 U.S. gal) Lube Oil System (refill) 38.8 L (10.25 U.S. gal)
Oil Change Interval
Rotation (from flywheel end)Counterclockwise

## ACCESSORY EQUIPMENT

Air Starting Motor

Alarm Contactor — Oil Pressure, Water Temperature

**Auxiliary Drive Pulley** 

Digital Tachometer

Double Wall Fuel Lines and Drain

12V Electric Gauges — Oil Pressure, Water Temperature 24V or 32V Electric Gauges — Oil Pressure, Water

Temperature

Electric Shutoffs — Oil Pressure, Water Temperature, Overspeed

**Ether Starting Aid** 

Exhaust Elbow, Pipe, Flexible Fittings

**Extension Terminal Box** 

**Fuel Ratio Control** 

Hydraulic Pump Drive

Low Voltage Connections

Magnetic Pickup

Manual Shutoff Lever

Manual Voltage Control

Mechanical Tachometer Drive

Mechanical Overspeed Contactor

Paralleling Kit

**RFI Filter** 

RH Oil Level Gauge

Solenoid Shutoff — 12V or 24V, ETR or ETS

Spare Parts Kit

Terminal Strip Connections

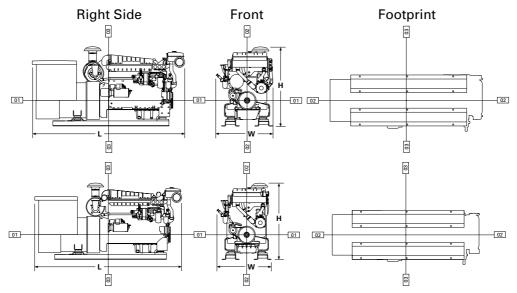
## PERFORMANCE DATA

Turbocharged-Aftercooled

## DM4998-00

145 ekW (.8 pf) 181 kVA						
% load	ekW	Lph	gph			
100	145	40.6	10.7			
75	109	30.4	8.0			
50	73	20.4	5.4			
25	36	11.7	3.1			

## **3306B** MARINE GENERATOR SET — 145 ekW (181 kVA)



## **DIMENSIONS\***

Heat	eat Exchanger Cooled		Keel Cooled			
	mm	in.	mm	in.		
Overall Length	2549.6	100.4	2549.6	100.4		
Length from front to rear face of block	1285.0	50.6	1285.0	50.6		
Length from rear face of block to back of generator	1264.6	49.8	1264.6	49.8		
Overall Height	1337.1	52.6	1337.1	52.6		
Height from crankshaft centerline to top of engine	904.4	35.6	904.4	35.6		
Height from crankshaft centerline to bottom of rails	432.7	17.0	432.7	17.0		
Overall Width	956.7	37.7	952.0	37.5		
Width from crankshaft centerline to port side (left side)	434.8	17.1	430.1	16.9		
Width from crankshaft centerline to starboard side (right side)	521.9	20.6	521.9	20.6		
	Front		Front Cen		Re	ar
	mm	in.	mm	in.	mm	in.
Customer mounting hole diameter	20.5	0.8	20.5	8.0	20.5	8.0
Width from crankshaft centerline to side	155.1	6.1	155.1	6.1	155.1	6.1
	405.1	16.0	405.1	16.0	405.1	16.0
Length from rear face of block to mounting holes	790.5	31.1	14.8	0.6	784.3	30.9

<sup>\*</sup>Illustrations and dimensions from drawings: 186-4323 Heat Exchanger Cooled, 118-7823 Keel Cooled.

## **CATERPILLAR SR4 GENERATOR**

Type Brushless, revolving field, permanent magnet excited
Construction Single bearing, close coupled Three-phase 12 wire, wye or delta connected Insulation Class F with tropicalization and anti-abrasion
Voltage Regulator Generator mounted, volts-per-hertz
Voltage Regulation±1/2%
Voltage Gain Adjustable
Generator Weight, Net (approx) 445 frame
Space Heater
Voltages Available (adjustable +10%, -5%) 50 Hz — 190-380 volts

## RATING CONDITIONS

Engine Performance Parameters	
Power	±3%
Specific Fuel Consumption	±3%
Fuel Rate	±5%

**Ratings** are based on SAE J1228/ISO8665 standard conditions of 100 kPa (29.61 in. Hg), 25°C (77°F), and 30% relative humidity. These ratings also apply at ISO3046/1, DIN6271/3, and BS5514 conditions of 100 kPa (29.61 in. Hg), 27°C (81°F), and 60% relative humidity.

**Fuel rates** are based on fuel oil of 35° API [16°C (60°F)] gravity having an LHV of 42 780 kJ/kg (18,390 Btu/lb) when used at 29°C (85°F) and weighing 838.9 g/L (7.001 lb/U.S. gal).

Additional ratings may be available for specific customer requirements. Consult your Caterpillar representative for additional information.


Performance data is calculated in accordance with tolerances and conditions stated in this specification sheet and is only intended for purposes of comparison with other manufacturers' engines. Actual engine performance may vary according to the particular application of the engine and operating conditions beyond Caterpillar's control.

TMI Reference No.: DM4998-00 (6-18-01)

Materials and specifications are subject to change without notice.

Meets or exceeds Marine Society requirements

The International System of Units (SI) is used in this publication.



## STANDARD EQUIPMENT

## Air Inlet System

Regular duty air cleaner, rain cap

## **Charging System**

24V 35 Amp alternator

## **Cooling System**

Gear driven, self priming, centrifugal auxiliary sea water pump with rubber impeller (heat exchanger engines); gear driven centrifugal jacket water pump; oil cooler; engine-mounted heat exchanger with removable tube bundle and replaceable copper-nickel tubes (heat exchanger engines); expansion tank; thermostat and housing

## **Exhaust System**

Watercooled manifold and turbocharger; dry elbow and flange, 127 mm (5 in.)

## Flywheel and Flywheel Housing

SAE No. 1 (156 teeth)

## **Fuel System**

Fuel priming pump, fuel transfer pump, fuel filter, primary fuel filter, flexible fuel lines

## **Generator and Attachments**

Brushless PM excited SR4 generator, VR3 voltage regulator, 500 watt space heater

## Instruments

RH instrument panel with oil pressure, water temperature, and fuel pressure gauges; service meter

## **Lube System**

Top-mounted crankcase breather, oil filter, LH oil level gauge, oil pan

## **Mounting System**

Rails, 85 mm (3.3 in.) high with 20.5 mm (0.8 in.) mounting holes; linear vibration isolators between base and generator

## **Starting System**

24V electric starting motor

## General

Vibration damper and guard, Caterpillar yellow paint, lifting eyes

# Marine Generator 3306B Set

160 ekW (200 kVA) 50 Hz @ 1500 rpm

## **CATERPILLAR ENGINE SPECIFICATIONS**

## I-6, 4-Stroke-Cycle-Diesel

## ACCESSORY EQUIPMENT

Air Starting Motor

Alarm Contactor — Oil Pressure, Water Temperature

**Auxiliary Drive Pulley** 

**Digital Tachometer** 

Double Wall Fuel Lines and Drain

12V Electric Gauges — Oil Pressure, Water Temperature 24V or 32V Electric Gauges — Oil Pressure, Water

Temperature

Electric Shutoffs — Oil Pressure, Water Temperature, Overspeed

**Ether Starting Aid** 

Exhaust Elbow, Pipe, Flexible Fittings

**Extension Terminal Box** 

**Fuel Ratio Control** 

Hydraulic Pump Drive

Low Voltage Connections

Magnetic Pickup

Manual Shutoff Lever

Manual Voltage Control

Mechanical Tachometer Drive

Mechanical Overspeed Contactor

Paralleling Kit

RFI Filter

RH Oil Level Gauge

Solenoid Shutoff — 12V or 24V, ETR or ETS

Spare Parts Kit

Terminal Strip Connections


## PERFORMANCE DATA

Turbocharged-Aftercooled

## DM6051-00

160 ekW (.8 pf) 200 kVA							
% load	ekW	Lph	gph				
100	160	44.7	11.8				
75	120	33.7	8.9				
50	80	22.4	5.9				
25	40	12.6	3.3				

## **3306B** MARINE GENERATOR SET — 160 ekW (200 kVA)



## **DIMENSIONS\***

Heat	Exchang	er Cooled	Keel C	ooled		
	mm	in.	mm	in.		
Overall Length	2572.5	101.3	2572.5	101.3		
Length from front to rear face of block	1285.0	50.6	1285.0	50.6		
Length from rear face of block to back of generator	1287.5	50.7	1287.5	50.7		
Overall Height	1337.1	52.6	1337.1	52.6		
Height from crankshaft centerline to top of engine	904.4	35.6	904.4	35.6		
Height from crankshaft centerline to bottom of rails	432.7	17.0	432.7	17.0		
Overall Width	956.7	37.7	952.0	37.5		
Width from crankshaft centerline to port side (left side)	434.8	17.1	430.1	16.9		
Width from crankshaft centerline to starboard side (right side)	521.9	20.6	521.9	20.6		
	Front		Center		Re	ar
	mm	in.	mm	in.	mm	in.
Customer mounting hole diameter	20.5	8.0	20.5	8.0	20.5	8.0
Width from crankshaft centerline to side	155.1	6.1	155.1	6.1	155.1	6.1
	405.1	16.0	405.1	16.0	405.1	16.0
Length from rear face of block to mounting holes	790.5	31.1	14.8	0.6	784.3	30.9

<sup>\*</sup>Illustrations and dimensions from drawings: 186-4323 Heat Exchanger Cooled, 118-7823 Keel Cooled.

## **CATERPILLAR SR4 GENERATOR**

Type Brushless, revolving field, permanent magnet excited
Construction Single bearing, close coupled Three-phase 12 wire, wye or delta connected Insulation Class F with tropicalization and anti-abrasion
Voltage Regulator Generator mounted volts-per-hertz
Voltage Regulation±1/2% Voltage GainAdjustable
Generator Weight, Net (approx) 446 frame809 kg (1780 lb)
Space Heater
Voltages Available (adjustable +10%, -5%) 50 Hz — 190-380 volts

## **RATING CONDITIONS**

Engine Performance Parameters	
Power	±3%
Specific Fuel Consumption	±3%
Fuel Rate	±5%

**Ratings** are based on SAE J1228/ISO8665 standard conditions of 100 kPa (29.61 in. Hg), 25°C (77°F), and 30% relative humidity. These ratings also apply at ISO3046/1, DIN6271/3, and BS5514 conditions of 100 kPa (29.61 in. Hg), 27°C (81°F), and 60% relative humidity.

**Fuel rates** are based on fuel oil of 35° API [16°C (60°F)] gravity having an LHV of 42 780 kJ/kg (18,390 Btu/lb) when used at 29°C (85°F) and weighing 838.9 g/L (7.001 lb/U.S. gal).

Additional ratings may be available for specific customer requirements. Consult your Caterpillar representative for additional information.


Performance data is calculated in accordance with tolerances and conditions stated in this specification sheet and is only intended for purposes of comparison with other manufacturers' engines. Actual engine performance may vary according to the particular application of the engine and operating conditions beyond Caterpillar's control.

TMI Reference No.: DM6051-00 (6-17-01)

Materials and specifications are subject to change without notice.

Meets or exceeds Marine Society requirements

The International System of Units (SI) is used in this publication.



## STANDARD EQUIPMENT

## Air Inlet System

Regular duty air cleaner, rain cap

## **Charging System**

24V 35 Amp alternator

## **Cooling System**

Gear driven, self priming, centrifugal auxiliary sea water pump with rubber impeller (heat exchanger engines); gear driven centrifugal jacket water pump; oil cooler, engine-mounted heat exchanger with removable tube bundle and replaceable copper-nickel tubes (heat exchanger engines); expansion tank; thermostat and housing

## **Exhaust System**

Watercooled manifold and turbocharger; dry elbow and flange, 127 mm (5 in.)

## Flywheel and Flywheel Housing

SAE No. 1 (156 teeth)

## **Fuel System**

Fuel priming pump, fuel transfer pump, fuel filter, primary fuel filter, flexible fuel lines

## **Generator and Attachments**

Brushless PM excited SR4 generator, VR3 voltage regulator, 500 watt space heater

## Instruments

RH instrument panel with oil pressure, water temperature, and fuel pressure gauges; service meter

## **Lube System**

Top-mounted crankcase breather, oil filter, LH oil level gauge, oil pan

## **Mounting System**

Rails, 85 mm (3.3 in.) high with 20.5 mm (0.8 in.) mounting holes; linear vibration isolators between base and generator

## **Starting System**

24V electric starting motor

## General

Vibration damper and guard, Caterpillar yellow paint, lifting eyes

# Marine Generator Set

3306B

170 ekW (213 kVA) 60 Hz @ 1800 rpm

## **CATERPILLAR ENGINE SPECIFICATIONS**

## I-6, 4-Stroke-Cycle-Diesel

•
EmissionsIMO compliant
Displacement
Bore 120.7 mm (4.75 in.)
Stroke
AspirationTurbocharged-Aftercooled
Governor Hydra-mechanical or PSG
Engine Weight, Net Dry (approx) Heat Exchanger Cooled
Capacity for Liquids Cooling System (engine only) 15.9 L (4.2 U.S. gal) Lube Oil System (refill) 38.8 L (10.25 U.S. gal)
Oil Change Interval
Rotation (from flywheel end)Counterclockwise

## ACCESSORY EQUIPMENT

Air Starting Motor

Alarm Contactor — Oil Pressure, Water Temperature

**Auxiliary Drive Pulley** 

**Digital Tachometer** 

Double Wall Fuel Lines and Drain

12V Electric Gauges — Oil Pressure, Water Temperature 24V or 32V Electric Gauges — Oil Pressure, Water

Temperature

Electric Shutoffs — Oil Pressure, Water Temperature, Overspeed

**Ether Starting Aid** 

Exhaust Elbow, Pipe, Flexible Fittings

**Extension Terminal Box** 

**Fuel Ratio Control** 

Hydraulic Pump Drive

Low Voltage Connections

Magnetic Pickup

Manual Shutoff Lever

Manual Voltage Control

Mechanical Tachometer Drive

Mechanical Overspeed Contactor

Paralleling Kit

RFI Filter

RH Oil Level Gauge

Solenoid Shutoff — 12V or 24V, ETR or ETS

Spare Parts Kit

Terminal Strip Connections

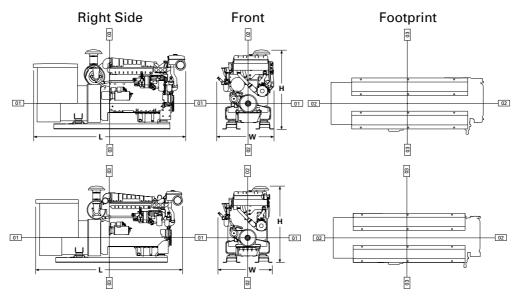
## PERFORMANCE DATA

Turbocharged-Aftercooled

## DM4992-00

170 ekW (.8 pf) 213 kVA						
% load	ekW	Lph	gph			
100	170	48.6	12.8			
75	128	36.4	9.6			
50	85	24.9	6.6			
25	43	14.6	3.9			

## **3306B** MARINE GENERATOR SET — 170 ekW (213 kVA)



## **DIMENSIONS\***

Heat	Exchang	er Cooled	Keel C	ooled		
	mm	in.	mm	in.		
Overall Length	2549.6	100.4	2549.6	100.4		
Length from front to rear face of block	1285.0	50.6	1285.0	50.6		
Length from rear face of block to back of generator	1264.6	49.8	1264.6	49.8		
Overall Height	1337.1	52.6	1337.1	52.6		
Height from crankshaft centerline to top of engine	904.4	35.6	904.4	35.6		
Height from crankshaft centerline to bottom of rails	432.7	17.0	432.7	17.0		
Overall Width	956.7	37.7	952.0	37.5		
Width from crankshaft centerline to port side (left side)	434.8	17.1	430.1	16.9		
Width from crankshaft centerline to starboard side (right side)	521.9	20.6	521.9	20.6		
	Front		Center		Re	ar
	mm	in.	mm	in.	mm	in.
Customer mounting hole diameter	20.5	0.8	20.5	0.8	20.5	8.0
Width from crankshaft centerline to side	155.1	6.1	155.1	6.1	155.1	6.1
	405.1	16.0	405.1	16.0	405.1	16.0
Length from rear face of block to mounting holes	790.5	31.1	14.8	0.6	784.3	30.9

## \*Illustrations and dimensions from drawings: 186-4323 Heat Exchanger Cooled, 118-7823 Keel Cooled.

## **CATERPILLAR SR4 GENERATOR**

Type Brushless, revolving field, permanent magnet excited
Construction Single bearing, close coupled
Three-phase12 wire, wye or delta connected
Insulation
Voltage Regulator Generator mounted, volts-per-hertz
Voltage Regulation±1/2%
Voltage Gain Adjustable
Generator Weight, Net (approx) 445 frame
Space Heater
Voltages Available (adjustable +10%, -5%) 60 Hz — 220-440 volts

## **RATING CONDITIONS**

Engine Performance Parameters	
Power	±3%
Specific Fuel Consumption	±3%
Fuel Rate	±5%
D-1'	1

Ratings are based on SAE J1228/ISO8665 standard conditions of 100 kPa (29.61 in. Hg), 25°C (77°F), and 30% relative humidity. These ratings also apply at ISO3046/1, DIN6271/3, and BS5514 conditions of 100 kPa (29.61 in. Hg), 27°C (81°F), and 60% relative humidity.

**Fuel rates** are based on fuel oil of 35° API [16°C (60°F)] gravity having an LHV of 42 780 kJ/kg (18,390 Btu/lb) when used at 29°C (85°F) and weighing 838.9 g/L (7.001 lb/U.S. gal).

Additional ratings may be available for specific customer requirements. Consult your Caterpillar representative for additional information.

Performance data is calculated in accordance with tolerances and conditions stated in this specification sheet and is only intended for purposes of comparison with other manufacturers' engines. Actual engine performance may vary according to the particular application of the engine and operating conditions beyond Caterpillar's control.


TMI Reference No.: DM4992-00 (6-18-01)

LEHM1648-00 (6-01)

Materials and specifications are subject to change without notice.

Meets or exceeds Marine Society requirements

The International System of Units (SI) is used in this publication.



## STANDARD EQUIPMENT

## Air Inlet System

Regular duty air cleaner, rain cap

## **Charging System**

24V 35 Amp alternator

## **Cooling System**

Gear driven, self priming, centrifugal auxiliary sea water pump with rubber impeller (heat exchanger engines); gear driven centrifugal jacket water pump; oil cooler, engine-mounted heat exchanger with removable tube bundle and replaceable copper-nickel tubes (heat exchanger engines); expansion tank; thermostat and housing

## **Exhaust System**

Watercooled manifold and turbocharger; dry elbow and flange, 127 mm (5 in.)

## Flywheel and Flywheel Housing

SAE No. 1 (156 teeth)

## **Fuel System**

Fuel priming pump, fuel transfer pump, fuel filter, primary fuel filter, flexible fuel lines

## **Generator and Attachments**

Brushless PM excited SR4 generator, VR3 voltage regulator, 500 watt space heater

## Instruments

RH instrument panel with oil pressure, water temperature, and fuel pressure gauges; service meter

## Lube System

Top-mounted crankcase breather, oil filter, LH oil level gauge, oil pan

## **Mounting System**

Rails, 85 mm (3.3 in.) high with 20.5 mm (0.8 in.) mounting holes; linear vibration isolators between base and generator

## **Starting System**

24V electric starting motor

Vibration damper and guard, Caterpillar yellow paint, lifting eyes

## **Marine** 3306B Generator Set

**CATERPILLAR ENGINE SPECIFICATIONS** 

190 ekW (238 kVA) 60 Hz @ 1800 rpm

## I-6, 4-Stroke-Cycle-Diesel

•
EmissionsIMO compliant
Displacement
Bore 120.7 mm (4.75 in.)
Stroke
AspirationTurbocharged-Aftercooled
Governor Hydra-mechanical or PSG
Engine Weight, Net Dry (approx) Heat Exchanger Cooled
Capacity for Liquids Cooling System (engine only) 15.9 L (4.2 U.S. gal) Lube Oil System (refill) 38.8 L (10.25 U.S. gal)
Oil Change Interval
Rotation (from flywheel end)Counterclockwise

## ACCESSORY EQUIPMENT

Air Starting Motor

Alarm Contactor — Oil Pressure, Water Temperature

**Auxiliary Drive Pulley** 

**Digital Tachometer** 

Double Wall Fuel Lines and Drain

12V Electric Gauges — Oil Pressure, Water Temperature 24V or 32V Electric Gauges — Oil Pressure, Water

Temperature

Electric Shutoffs — Oil Pressure, Water Temperature, Overspeed

Ether Starting Aid

Exhaust Elbow, Pipe, Flexible Fittings

**Extension Terminal Box** 

**Fuel Ratio Control** 

Hydraulic Pump Drive

Low Voltage Connections

Magnetic Pickup

Manual Shutoff Lever

Manual Voltage Control

Mechanical Tachometer Drive

Mechanical Overspeed Contactor

Paralleling Kit

**RFI Filter** 

RH Oil Level Gauge

Solenoid Shutoff — 12V or 24V, ETR or ETS

Spare Parts Kit

**Terminal Strip Connections** 


## PERFORMANCE DATA

Turbocharged-Aftercooled

## DM4994-00

190 ekW (.8 pf) 238 kVA						
% load	ekW	Lph	gph			
100	190	54.0	14.3			
75	143	40.7	10.8			
50	95	27.6	7.3			
25	48	15.8	4.2			

## **3306B** MARINE GENERATOR SET — 190 ekW (238 kVA)



## **DIMENSIONS\***

Heat	Exchang	er Cooled	Keel C	ooled		
	mm	in.	mm	in.		
Overall Length	2572.5	101.3	2572.5	101.3		
Length from front to rear face of block	1285.0	50.6	1285.0	50.6		
Length from rear face of block to back of generator	1287.5	50.7	1287.5	50.7		
Overall Height	1337.1	52.6	1337.1	52.6		
Height from crankshaft centerline to top of engine	904.4	35.6	904.4	35.6		
Height from crankshaft centerline to bottom of rails	432.7	17.0	432.7	17.0		
Overall Width	956.7	37.7	952.0	37.5		
Width from crankshaft centerline to port side (left side)	434.8	17.1	430.1	16.9		
Width from crankshaft centerline to starboard side (right side)	521.9	20.6	521.9	20.6		
	Fre	Front		Center		ar
	mm	in.	mm	in.	mm	in.
Customer mounting hole diameter	20.5	0.8	20.5	8.0	20.5	8.0
Width from crankshaft centerline to side	155.1	6.1	155.1	6.1	155.1	6.1
	405.1	16.0	405.1	16.0	405.1	16.0
Length from rear face of block to mounting holes	790.5	31.1	14.8	0.6	784.3	30.9

\*Illustrations and dimensions from drawings: 186-4323 Heat Exchanger Cooled, 118-7823 Keel Cooled.

## **CATERPILLAR SR4 GENERATOR**

Type Brushless, revolving field, permanent magnet excited
Construction Single bearing, close coupled Three-phase 12 wire, wye or delta connected Insulation Class F with tropicalization and anti-abrasion
Voltage Regulator Generator mounted, volts-per-hertz
Voltage Regulation±1/2%
Voltage Gain Adjustable
Generator Weight, Net (approx) 446 frame809 kg (1780 lb)
Space Heater
Voltages Available (adjustable +10%, -5%) 60 Hz — 220-440 volts

## **RATING CONDITIONS**

Engine Performance Parameters	
Power	±3%
Specific Fuel Consumption	±3%
Fuel Rate	±5%

**Ratings** are based on SAE J1228/ISO8665 standard conditions of 100 kPa (29.61 in. Hg), 25°C (77°F), and 30% relative humidity. These ratings also apply at ISO3046/1, DIN6271/3, and BS5514 conditions of 100 kPa (29.61 in. Hg), 27°C (81°F), and 60% relative humidity.

**Fuel rates** are based on fuel oil of 35° API [16°C (60°F)] gravity having an LHV of 42 780 kJ/kg (18,390 Btu/lb) when used at 29°C (85°F) and weighing 838.9 g/L (7.001 lb/U.S. gal).

Additional ratings may be available for specific customer requirements. Consult your Caterpillar representative for additional information.

Performance data is calculated in accordance with tolerances and conditions stated in this specification sheet and is only intended for purposes of comparison with other manufacturers' engines. Actual engine performance may vary according to the particular application of the engine and operating conditions beyond Caterpillar's control.

TMI Reference No.: DM4994-00 (6-18-01)

Materials and specifications are subject to change without notice.

Meets or exceeds Marine Society requirements

The International System of Units (SI) is used in this publication.